SIG SAUER ELECTRO-OPTICS INFINITE GUARANTEE®/LIMITED LIFETIME WARRANTY



SIG SAUER® has manufactured the most rugged, dependable, high-performance firearms for more than two centuries. Our heritage of design, engineering, and precision-manufactured quality predates the existence of any other optics company worldwide. We understand the importance of quality in the line of fire, at the shooting range or on your next hunt. SIG SAUER Electro-Optics had to earn the right to wear that badge and the Infinite Guarantee has your back, forever, Period.

We will repair or replace your SIG SAUER product in the event it becomes damaged or defective, at no charge to you. If we cannot repair your product, we will replace it with a product in perfect working order of equal or better physical condition.

SIG SAUER® Infinite Guarantee®

- · Unlimited Lifetime Guarantee
- · Fully Transferable
- No Warranty Card Required
- · No Receipt Required
- · No Time Limit Applies
- · No Charge

Please note that our Infinite Guarantee excludes coverage for intentional damage, misuse, cosmetic damage that does not affect the performance of the optic, loss, theft, or unauthorized repair or modification. Excludes electronic and Tritium components.

Customers seeking warranty coverage must first obtain a Return Merchandise Authorization (RMA) by contacting SIG SAUER Customer Service, and return the product unloaded and freight prepaid.

ANY WARRANTIES IMPLIED BY LAW, INCLUDING ANY IMPLIED WARRANTIES OF MERCHANTABILITY OR FITNESS FOR A PARTICULAR PURPOSE, ARE EXPRÉSSLY DISCLAIMED. REPAIR, ALTERATION, OR REPLACEMENT AS PROVIDED HEREIN IS YOUR EXCLUSIVE REMEDY FOR ANY DEFECTIVE PRODUCT. IN NO EVENT SHALL SIG SAUER OR ANY COMPANY AFFILIATED WITH SIG SAUER BE LIABLE FOR ANY SPECIAL, INCIDENTAL, OR CONSEQUENTIAL DAMAGES OF ANY KIND ARISING OUT OF THE PURCHASE OR USE OF THIS PRODUCT, WHETHER BASED UPON CONTRACT, TORT, STATUTE, OR OTHERWISE. Some states do not allow the exclusion or limitation of implied warranties, or the exclusion or limitation of incidental or consequential damages, so some or all of the above limitations or exclusions may not apply to you. This warranty gives you specific legal rights, and you may also have other rights which vary from State to State.

THIS WARRANTY APPLIES TO COMMERCIAL CUSTOMERS ONLY, AND DOES NOT APPLY TO GOVERNMENT, MILITARY, LAW ENFORCEMENT, OR NON-US CUSTOMERS, NON-US COMMERCIAL CUSTOMERS MUST PURCHASE PRODUCT THROUGH AN AUTHORIZED SIG SAUER DEALER WITHIN THEIR COUNTRY OF RESIDENCE FOR THIS WARRANTY TO APPLY.

SIG SAUER® ELECTRONIC COMPONENT LIMITED 5-YEAR WARRANTY



SIG SAUER warrants that the electronic and tritium components of the enclosed product were originally manufactured free of defects in workmanship, material, and mechanical function. For a period of five (5) years from the date of manufacture, SIG SAUER agrees to correct any defect in these components by repair, adjustment, or replacement, at SIG SAUER's option, with the same or comparable quality components (or by replacing the product at SIG SAUER's option); provided however that a Return Merchandise Authorization (RMA) is first obtained by contacting SIG SAUER Customer Service, and that the product is returned unloaded

This limited warranty is null and void if the product has been misused, damaged (by accident or otherwise), damaged through failure to provide reasonable and necessary maintenance as described in the user's manual.

or if unauthorized repair or any alteration, including of a cosmetic nature, has been performed on the product. This limited warranty does not apply to normal cosmetic wear and tear of any parts.

ANY WARRANTIES IMPLIED BY LAW, INCLUDING ANY IMPLIED WARRANTIES OF MERCHANTABILITY OR FITNESS FOR A PARTICULAR PURPOSE, ARE EXPRESSLY DISCLAIMED. REPAIR, ALTERATION, OR REPLACEMENT AS PROVIDED HEREIN IS YOUR EXCLUSIVE REMEDY FOR ANY DEFECTIVE PRODUCT. IN NO EVENT SHALL SIG SAUER OR ANY COMPANY AFFILIATED WITH SIG SAUER BE LIABLE FOR ANY SPECIAL, INCIDENTAL, OR CONSEQUENTIAL DAMAGES OF ANY KIND ARISING OUT OF THE PURCHASE OR USE OF THIS PRODUCT, WHETHER BASED UPON CONTRACT, TORT, STATUTE, OR **OTHERWISE**

Some states do not allow the exclusion or limitation of implied warranties, or the exclusion or limitation of incidental or consequential damages, so some or all of the above limitations or exclusions may not apply to you. This warranty gives you specific legal rights, and you may also have other rights which vary from State to State.

THIS WARRANTY APPLIES TO COMMERCIAL CUSTOMERS ONLY, AND DOES NOT APPLY TO GOVERNMENT, MILITARY, LAW ENFORCEMENT, OR NON-US CUSTOMERS, NON-US COMMERCIAL CUSTOMERS MUST PURCHASE PRODUCT THROUGH AN AUTHORIZED SIG SAUER DEALER WITHIN THEIR COUNTRY OF RESIDENCE FOR THIS WARRANTY TO APPLY.

NOTICE: Export restrictions may apply - this product may be controlled either by the ITAR or EAR.



WARNING: CANCER AND REPRODUCTIVE HARM—www.P65warnings.ca.gov





FOR PRODUCT SERVICE ON THIS MODEL. PLEASE CALL 603-610-3000 12100 SW Tualatin Rd, Tualatin, OR 97062 USA

sigsauer.com





ROMEO5X™ GEN II and ROMEO5XDR™ GEN II

1X20 MM COMPACT ILLUMINATED DOT SIGHT

OPERATOR'S MANUAL



Scan the QR code to visit sigsauer.com where you will find additional information about SIG SAUER products. SIG SAUER Academy and the SIG Experience Center, Special Programs, and additional support.



INTRODUCTION

Congratulations on your purchase of the SIG SAUER® ROMEO5X GEN II line of Illuminated Dot Sights, providing civilian and armed professionals with a compact 1x aiming solution for today's carbine platforms. The ROMEO5X features a crisp 2 MOA dot, while the ROMEO5XDR variant enhances the 2 MOA dot by adding a user-selectable 65 MOA circle.

The ROMEO5X GEN II Line of Illuminated Dot Sights is covered by SIG SAUER Electro-Optics Infinite Guarantee and SIG SAUER Electronic & Tritium Component Limited 5-Year Warranty.

CONTENTS:

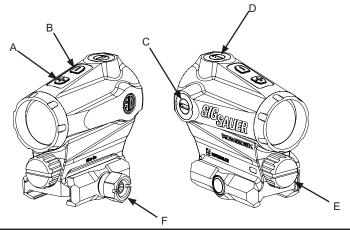
- ROMEO5X™ or ROMEO5XDR™ Dot Sight
- · Rubber Bikini Lens Cover
- · Optic Multi-Tool
- AAA Batterv
- · Lens Cleaning Cloth
- · Operator's Manual

KEY FEATURES:

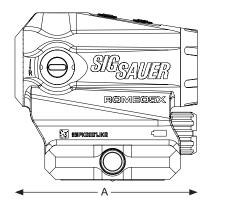
- · High performance lens coatings for excellent light transmittance and red dot contrast in all situations
- 2 MOA dot for close guarters to mid-range target engagements.
- 65 MOA user-selectable circle (XDR Models Only).
- MOTAC Motion activated illumination control powers up when it senses motion and powers down when at rest. Extends the LED runtime up to 50,000 hours in normal use.
- Durable integral mount with half inch keeper.
- Engineered for 1.41" Absolute Co-Witness.
- Dependable IPX-7 waterproof and fog proof performance.

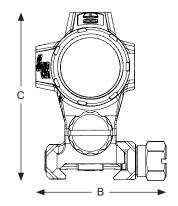
PRODUCT IDENTIFICATION:

- A. Illumination Control Increase (+)
- B. Illumination Control Decrease (-)
- C. Windage Adjustment
- D. Elevation Adjustment
- E. Battery Cap
- F. Mounting Nut



ROMEO5X GEN II and ROMEO5XOR GEN II SPECIFICATIONS	
Magnification	1x
Dot Size	2 MOA
Circle Size (XDR Models Only)	65 MDA
Clear Aperture	20 mm
Illumination Settings	10 Day / 2 NV
Sight Height to Optical Axis	1.41" (Absolute Co-Witness)
Elevation Adjustment Range (min)	+/- 50 MOA
Windage Adjustment Range (min)	+/- 50 MOA
Adjustment Travel Per Click	1 MOA
Waterproofing	IPX-7
Length A*	2.7 in / 67.3 mm
Width B*	1.9 in / 49.4 mm
Height C*	2.4 in / 61.5 mm
Weight*	6.4 oz / 181 g







WARNING UNLOAD/CLEAR



IF YOUR OPTIC IS MOUNTED TO A FIREARM, ALWAYS ENSURE THAT THE FIREARM IS UNLOADED AND CLEARED WITH THE SAFETY ON BEFORE ADJUSTING THE SIGHT OR CHANGING THE BATTERY.

OPERATION

- Installing the battery The battery is accessed below the objective or front-end lens. The battery cap [E] is removed by rotating the cap in the counterclockwise (CCW) direction. Remove the cap and insert a fresh AAA battery positive (+) end first. The negative (-) should be facing outward. Replace the battery cap by rotating the cap clockwise (CW) until finger tight.
- Power To turn sight on press and hold either (+) or (-) button on the top.To turn sight off press and hold (-) button.
- The sight features MOTAC™. It will automatically turn off after 120 seconds of inactivity. As soon
 as the sight senses motion it will automatically power back on to the current setting.
- Brightness Control To increase or decrease the reticle brightness tap (+) or (-) button on top.
 Sight has 10 day time and 2 NV settings.
- Reticle Selection (XDR Models Only) With sight powered on, press and hold both (+) and
 (-) buttons simultaneously. This will scroll through available reticle options. Release to lock-in
 desired reticle.

MOUNTING THE SIGHT

- This product is designed for 1.41" absolute co-witness and intended for use on most types of firearms with MIL-STD 1913 Picatinny Rail. With infinite eye relief, the sight can be mounted anywhere on the rail; forward or back.
- To install the sight on a firearm, set the mount on the Rail at your preferred eye relief, push the sight forward into the rail lugs and torque the half-inch nut [F] to 65 in-lbs.

SIGHT ADJUSTMENTS

- Elevation adjustments Using provided multi-tool, coin, or shell casing, turn the Elevation Adjustment [D] counterclockwise (CCW) to move Point of Impact (POI) UP. To move POI DOWN, rotate clockwise (CW). Each click moves POI 1 MOA.
- Windage Adjustments Using provided multi-tool, coin or shell casing, turn the Windage Adjustment [C] counterclockwise (CCW) to move POI RIGHT. To move POI LEFT, rotate clockwise (CW). Each click moves POI 1 MOA.

MAINTENANCE

CAUTION

ALWAYS BLOW DUST OR DEBRIS FROM LENSES PRIOR TO USING ANY CLOTH OR LENS PEN. FAILURE TO DO THIS MAY RESULT IN SCRATCHING OF THE LENSES.

- Cleaning Keep your lenses clear by using a soft cloth (provided) or lens pen.
- · Protect your lenses by using the provided rubber bikini cover during storage and transport.

TROUBLE SHOOTING

POI changes between groups

- Ensure half-inch nut [F] torqued to 65 in-lbs.
- · Check/Clean your firearm.
- · Check for variations in ammunition.